

Alumni Survey 2019, Master of Urban Planning

Introduction

In July 2019, the faculty of the UB Department of Urban and Regional Planning launched the seventh annual survey of its graduates. We asked graduates from the most recent five years to rate us on how we have done so that we can formally track our outcomes and evolve in better directions as needed.

MUP alumni by the numbers

Number of MUP graduates between 2014 and 2018: 165.

Alumni were distributed as follows: 2014: 30; 2015: 39; 2016: 28; 2017: 37 and 2018: 31.

Number of such graduates with valid email addresses: 161

Survey process

We sent a letter via e-mail to our MUP alumni announcing the survey along with a link to the survey itself (the survey was administered through a third-party survey site, SurveyMonkey). The survey was open for two weeks and a reminder to participate was sent a week after the survey opened.

Confidentiality

Participation was voluntary. Survey subjects were not asked to provide personal information. Results are only presented in aggregate form. No individual responses are revealed.

Survey subjects are not charged to complete the survey, and they are not compensated. Names of survey subjects can never be connected to survey responses.



How we define planning and planning-related positions

We sought information on the types of jobs in which our graduates are employed. A *planning position* may take place at local, regional, state (province), national, or international levels. It may occur in the public sector, public authority, nonprofit organization, or private sector. Specific fields that constitute planning include: arts and culture planning, community activism/empowerment, community development, consulting, disaster planning, economic development, energy development and planning, environmental planning, GIS and other computer applications to planning, historic preservation and heritage, housing, international development, land use and code enforcement, legal practice related to planning, natural resources planning, neighborhood planning, parks and recreation, planning education, planning for training programs, planning within an architectural or engineering firm, planning management/finance, public health, real estate development, tourism development, transportation planning and analysis, urban design, and waste management. A planningrelated position includes consulting, design, development, nonprofit management and administration, policymaking, policy analysis, corporate location, health policy analysis, and public administration that in some way uses your planning skills or contributes to planning objectives but does not fall under the first definition above.

<u>Results</u>

1. Survey Response Rate

Number of survey responses: 32

Survey response rate: 32/161 = 20%

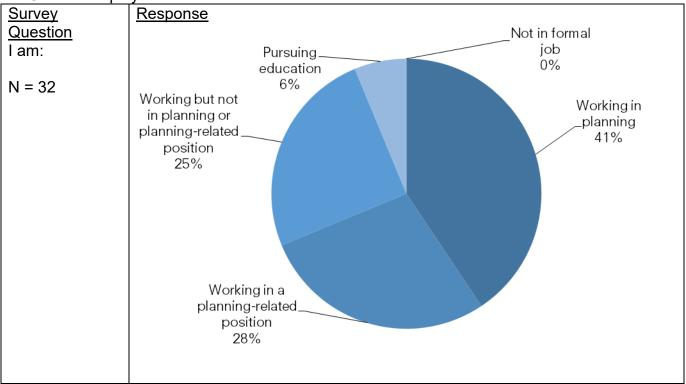
Survey response rates are:

2014:	21.9%
2015:	15.6%
2016:	12.5%
2017:	21.9%
2018:	15.6%
Unspecified:	12.5%

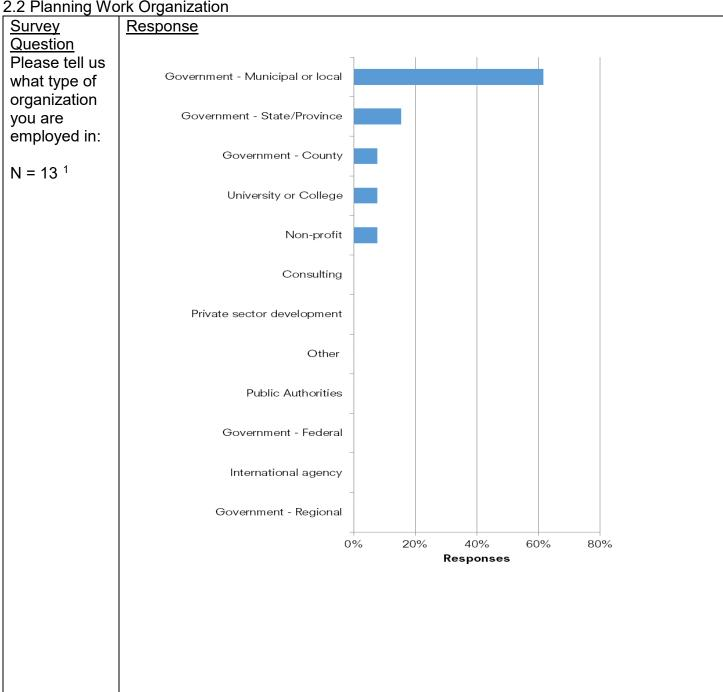


2. Employment

2.1 Current Employment







2.2 Planning Work Organization

¹ Non-responses for individual questions have been removed from the results and N updated accordingly.

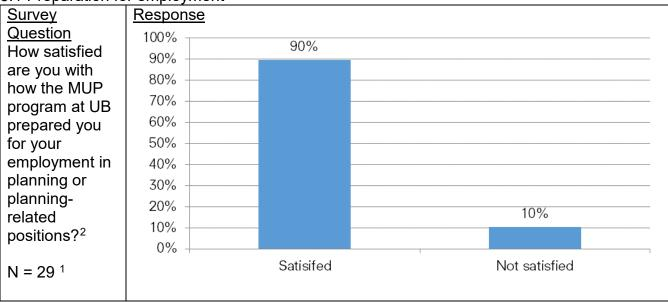


2.3 First Year Act	ivities									
<u>Survey</u>	Response									
Question		7								
Please tell us										
about your activities during	l secured a planning position									
the first year										
after										
graduation	l secured a position unrelated to									
(check all that apply)	planning									
apply)		_								
N = 28 ¹										
	l secured a planning-related position									
	poonton									
		-								
	l pursued further education									
		_								
	l searched for employment									
	l pursued volunteerism									
									_	
		0 2	4	4	6	8 1	10 1	2	14	
				Re	spon	ses				

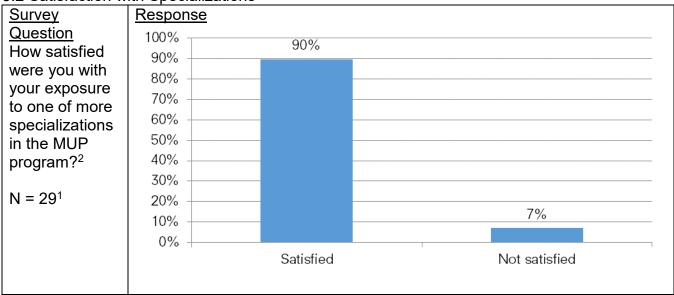


3. Satisfaction with MUP Program

3.1 Preparation for employment



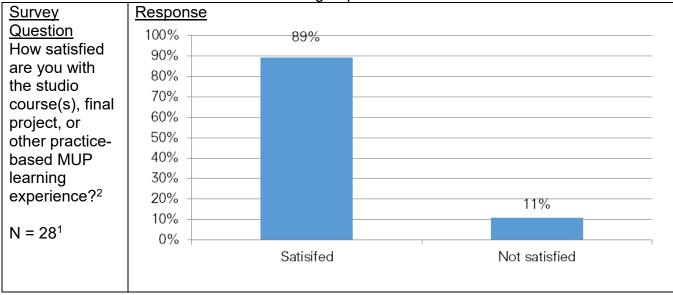
3.2 Satisfaction with Specializations



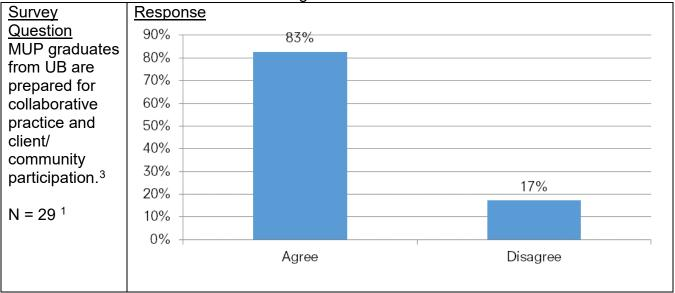
² Responses are aggregated for "Highly satisfied, "Satisfied" and "Somewhat satisfied."



3.3 Satisfaction with Practice-Based Learning Experiences



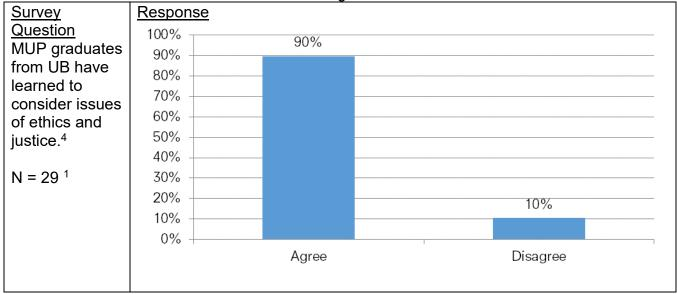
3.4 Satisfaction with Collaborative Learning



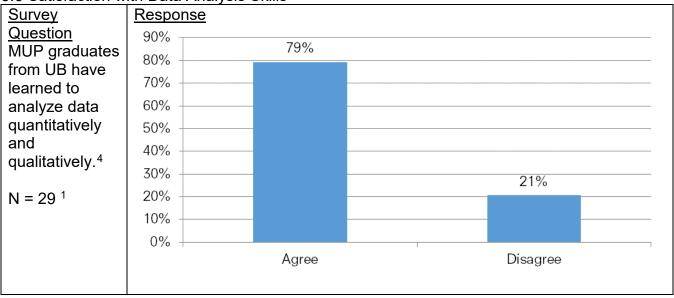
³ Responses are aggregated for "Strongly agree & "Somewhat agree" and for "Somewhat disagree" & "Strongly disagree."



3.5 Satisfaction with Ethics and Justice Learning



3.6 Satisfaction with Data Analysis Skills

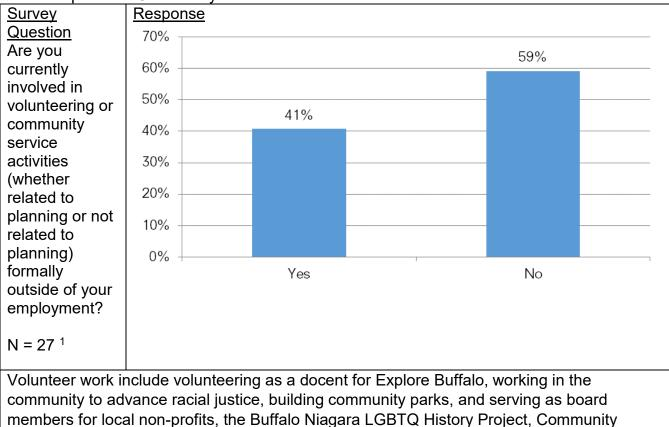


⁴ Responses are aggregated for "Strongly agree & "Somewhat agree" and for "Somewhat disagree" & "Strongly disagree."



4. Engagement

4.1 Participation in Community Service Activities



garden organizations, and YNPN of Greater Buffalo.